# **2-PIECE BALL VALVE INV2TH SERIES** With Mounting Pad

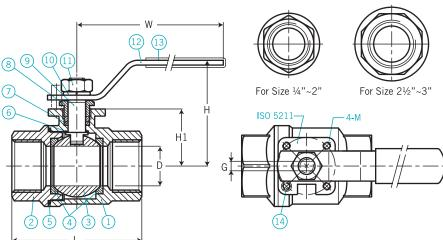
### Technical Data • ISO 5211 Mounting Pad

• Investment Casting Design: ASME B16.34

• Full Port • Valves Inspected & Tested according to API 598 Standard Material: ASTM-A351-CF8M , ASTM-A351-CF8, ASTM-A351-CF3M, ASTM-A216-WCB Working Pressure: 1/4"~2" 1000 WOG; 21/2"~3" 800 WOG

Size Ranging: 1/4"~3" (DN8~DN80) End Connections: DIN2999 / DIN259 / BSPT / NPT **Options:** Locking Device

# Dimensions & Material List





### **Dimension Data-mm**

SIZE	G	D	н	Η1	L	М	IS05211	W	
1/4"	5.5	11.5	56	25	58	Μ5	F03/ø36	123	
3/8"	5.5	12.5	56	25	58	М5	F03/ø36	123	
1/2"	5.5	15	59	28	62	Μ5	F03/ø36	123	
3/4"	5.5	20	62	31	70	Μ5	F03/ø36	123	
1"	6.3	25	68	36	81.5	M6	F04/ø42	132	
1¼"	6.3	32	88	42	96	M6	F05/ø50	151	
1½"	9.6	38	100	55	111	M6	F05/ø50	186	
2"	9.6	50	108	63	126	M6	F05/ø50	186	
2½"	9.6	65	125	75	155	M8	F07/ø70	226	
3"	12.2	80	136	86	181	M10	F10/ø102	269	

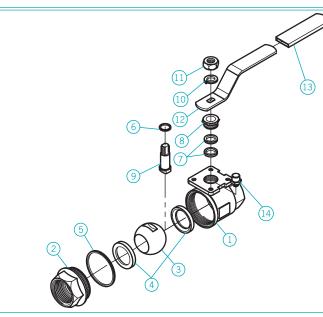
ASTM-A351-CF8M

ASTM-A351-CF8M

Material

ASTM-A216-WCB

ASTM-A216-WCB



Material List

Body

Сар

Description

Qty

1

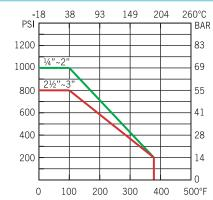
1

NO.

1 2

3	Ball	1	ASTM-A351-CF8M	ASTM-A351-CF8
4	Seat	2	PTFE	PTFE
5	Joint Gasket	1	PTFE	PTFE
6	Thrust Washer	1	PTFE	PTFE
7	Stem Packing	1	PTFE	PTFE
8	Gland Nut	2	SUS304	SUS304
9	Stem	1	SUS316	SUS304
10	H-Spring Washer	1	SUS304	SUS304
11	Handle Nut	1	SUS304	SUS304
12	Handle	1	SUS304	SUS304
13	Handle Cover	1	Plastic	Plastic
14	Stop Pin	1	SUS304	SUS304

## Pressure-Temperature Chart



# **Ordering Information**

